Information on the 2020 SATs Tests

Good morning!

Please feel free to look at the CGP revision guides at the front or to take a seat

Aims

- ► To explain what 'SATs are'
- ► Talk through SATs week
- To explain how we can best prepare the children
- Give information regarding mock week
- Answer any questions you may have

SATs Week

- Monday 11th May 2020 P(English): Test 1 - Grammar and punctuation Test 2 - Spelling
- Tuesday 12th May 2020 (English): Test 1 - Reading Paper
- Wednesday 13th May 2020 (Maths):
 Test 1 Arithmetic
 Test 2 Reasoning paper 1
- Thursday 14th May 2020 (Maths): Test 1 - Reasoning paper 2
- Friday 15th May 2020: No paper



There are no more levels!

- Children are no longer working in levels and will not receive a level at the end of Y6.
- Instead children will be given a raw score, a scaled score and confirmation of whether or not they have achieved the National Average.
- ► 100 scaled score = Expected
- ► 110 scaled score = Greater Depth

The key areas for testing are:

- Reading
- ►GPS (Grammar, punctuation and spelling)
- **►**Maths



Writing

Is not 'tested' but children complete moderated pieces of work throughout the year, until June

► Teacher judgement



Timings for the reading test are the same as in previous years.

Table 1: Format of the test

Component	Description	Number of papers	Number of marks	Timing of component
English reading test: paper 1	Reading booklet with associated answer booklet (a selection of texts, 1 800 – 2 300 words)	1	50	60 minutes (including reading time)
	Total	1	50	60 minutes

- Secondary Comprehension elements of the curriculum and on fictional texts.
- The test will have 3 unrelated texts of increasing difficulty.
- There will be a mixture of text types.

- Biggest areas are:
- ► Fact Recall
 - ▶ Who, what, when, where
- ► Inference
 - ► Why do you think?
- ► Words in context
 - ▶ Definition and meaning of words

Understanding Key Vocabulary

Key language	meaning
According to	retrieve the fact
suggest -	meaning/definition
impression	How does the language used make the reader? Find the evidence to support your answer. Look at the character's behaviour.
Explain	make your point and use evidence to support your answer,
When	time/date
Summarise	key information
Fact	- true/real
What was one effect	what are the consequences/what happened next because of the action
Opinion	what someone thinks,
Find and copy one word	ONE WORD
Find and copy a phrase	A SMALL GROUP OF WORDS
Compare	difference
evidence	Retrieve from the texts
Why does	Look at the evidence and infer, EXPLAIN
benefit	Advantages/good things

Questions 12-22 are about Wild Ride (pages 6-8)

Circle the correct option to complete each sentence below.

(a) The text begins with Martine going out to ride her giraffe...

in the early morning.

at midday.

in the late afternoon.

at night.

1 mark

(b) Martine rode her giraffe...

slowly.

speedily.

safely.

fearfully.

1 mark

(c) Everything was fine on that day until...

her grandmother saw her. they came across lions on the hunt.

they disturbed a warthog family. they met a herd of hippos.

1 mark

(d) At the end of the text, Martine...

went back home unharmed. carried on riding for hours.

ran home to get help. cried all the way home.



1 mark







Fact Sheet: About Bumblebees



Music Box



2019 key stage 2 English reading booklet

What impressions do you get of Piper's house?

Give two impressions, using evidence from the text to support your answer.

Impression	Evidence

3 marks



15

Look at the section headed: Save our bees.

Complete the table below with **one** piece of evidence from the leaflet to support each statement.

	Evidence
The Bumblebee Conservation Trust is worried about bees.	
The leaflet makes readers feel hopeful for bumblebees.	


2 marks

13

Using information from the text, tick one box in each row to show whether each statement is **true** or **false**.

	True	False
The park has been looked after by a park warden.		
The park is going to be replaced with a shopping centre.		
Building work in the park will start at the end of July.		
The warden had two weeks' notice of the park's closure.		

2 marks



In our modern world of paved gardens and intensive farming, our bumblebees find themselves hungry and homeless.

This suggests that...

ד	Tick one .	
farming has helped bees.		
paved gardens are attractive.		
bees are good at finding their way.		
bees have only started struggling recently.		1 mark

Look at the last paragraph, beginning: 'Yeah, it'll look smart.'

Find and **copy one** word that suggests that the sound coming from Micah's music box is unpleasant.

1 mark

- Design of the test:
 - -1 short answer paper with questions, 50 marks available.
 - -1 spelling test with questions, 20 marks available.
- Spelling will be tested by asking pupils to complete sentences with a word missing.

Table 1: Format of the test

Component	Description	Number of papers	Number of marks	Timing of component
Paper 1: grammar and punctuation: questions	Short answer questions	1	50	45 minutes
Paper 2: spelling task	Spelling (20 words)	1	20	15 minutes (not strictly timed)
	Total	2	70	60 minutes

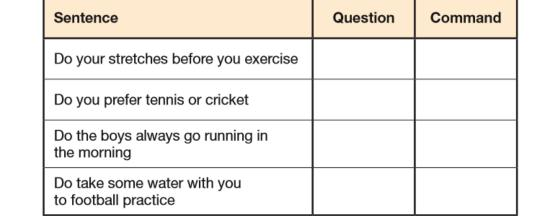


- Emphasis on knowing and applying grammatical terminology.
- Full range of punctuation will be tested.
- Curriculum clearly states which technical terms in grammar need to be learnt - these will explicitly be included in the test.
- Precise spelling patterns are also stated in the curriculum and these will form the basis of the test.

Draw a line to match each word to the correct suffix. Use each suffix only once. Tick one box to show where a hyphen is needed in the sentence Word Suffix The class teacher praised the well behaved and helpful group of accomplish ful year six children. forgive ment ish joy fool ness 1 mark

3

Tick one box in each row to show whether the sentence is a **question** or a **command**.





1 mark

Which word in the sentence below describes how Anita crossed the road? Tick one box. Anita looked both ways before crossing the road safely. 1 mark

Draw a line to match each word with its synonym.

Word Synonym dull vast swift busy drab huge bustling fast

Rearrange the words in the question below to make it a statement. Do not use additional words.

Remember to punctuate your sentence correctly.

Is this book new?



1 mark

Information relating to the content domain reference codes in Table 3 can be found in the key stage 2 English grammar, punctuation and spelling test framework.

Table 3: Mark schemes and content domain references for Paper 2

Qu.	Spelling	Mark	Content domain reference	
1	creature	1	S44 – words with endings sounding like /ʒə/ or /tʃə/	
2	enough	1	S59 – words containing the letter string ough	
3	reception	1	S47 – endings that sound like /ʃən/, spelt -tion, -sion, -ssion, -cian	
4	numb	1	S60 – words with 'silent' letters (i.e. letters whose presence cannot be predicted from the pronunciation of the word)	
5	division	1	S45 – endings that sound like /ʒən/	
6	sighed	1	S61 – homophones and near homophones (Years 3 and 4) homophones and other words that are often confused (Years 5 and 6)	
7	navigation	1	S47 – endings that sound like /ʃən/, spelt -tion, -sion, -sion, -cian	
8	thoughtful	1	S59 – words containing the letter string ough	
9	offered	1	S38 – adding suffixes beginning with vowel letters to words of more than one syllable	
10	muscle	1	S51 – words with the /s/ sound spelt sc	
11	curiously	1	S46 – the suffix <i>-ous</i> S43 – the suffix <i>-ly</i>	
12	courage	1	S40 – the /// sound spelt ou	
13	disagreement	1	S41 – prefixes	
14	pyramid	1	S39 - the /i/ sound spelt y other than at the end of words	
15	excellent	1	S55 – words ending in -ant, -ance, -ancy, -ent, -ence, -ency	
16	generous	1	S46 – the suffix -ous	
17	chorus	1	S48 – words with the /k/ sound spelt ch	
18	tongue	1	S50 – words ending with the /g/ sound spelt -gue and the /k/ sound spelt -que	
19	accidentally	1	S43 – the suffix -ly	
20	deceive	1	S58 – words with the /i:/ sound spelt ei after c	
	Total	20		

KS2 Maths

Since 1930

- ► There will be 3 papers
 - -1 arithmetic
 - -2 mathematical reasoning papers

Table 1: Format of the test

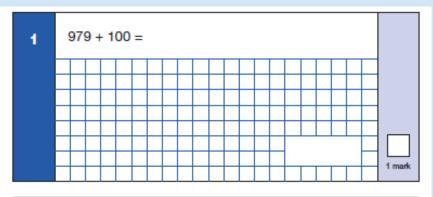
Component	Description	Number of papers	Number of marks	Timing of component
Paper 1	Arithmetic	1	40	30 minutes
Paper 2 and Paper 3	Mathematical fluency, solving problems and reasoning	2	70 overall 35 marks per paper	80 minutes 40 minutes per paper
	Total	3	110	110 minutes


KS2 Maths - Arithmetic Test

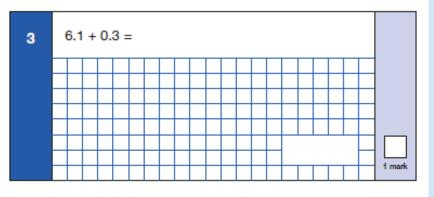
- The arithmetic test assesses basic mathematical calculations there will be no word problems questions in the arithmetic paper.
- Number bonds and times table knowledge will give children an advantage.
- Gridded paper is provided in answer spaces for questions on the arithmetic paper and some questions on Paper 2.

Since 1930

KS2 Maths - Arithmetic Test







The arithmetic test will last for 30 minutes, with 40 marks available.



KS2 Maths -Reasoning Tests

- ► There will be 2 reasoning papers.
- ► The reasoning tests will last for 40 minutes.
- Questions will cover:
 - -straightforward addition and subtraction
 - -more complex calculations with fractions

NPRIMAPL

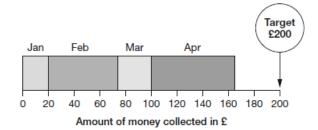
Since 1930

-long divisions and long multiplications (2 marks)

KS2 Maths - Reasoning Test

A school plans to collect £200 between January and May.

This chart shows how much they collected by the end of April.



Write the name of each month where they collected more than £50

1 mark

How much money did they collect in February and March altogether?



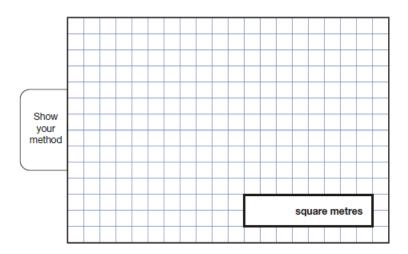
1 mark



The area of a rugby pitch is 6,108 square metres.

A football pitch measures 112 metres long and 82 metres wide.

How much larger is the area of the football pitch than the area of the rugby pitch?



How can I help my child at home?

- Encourage them to complete their homework to the best of their ability.
- ► Ask questions about their homework to reinforce the information.
- Hear them read every night and ask questions about what they've read: use Reading Plus
- Allow them to get plenty of sleep
- Make sure they have a good breakfast.

Use the school website resources if you need any support; speak to the class teacher; Mrs Mazar (Y6 Phase Leader) or a member of SLT

(Y6 Phase Leader) or a member of SLT. There is plenty of support here for you!


During SATs Week

- ► The school will provide a breakfast for every child in the year group, separate from breakfast club.
- ➤ We will run breakfast club from 8:15am 8:45am and will be free of charge
- ► Cereals, toast and drinks will be available to give them energy for the day!
- ► We will then begin to get ready for the tests at 8:50am so please, as always, make sure children arrive at school no later than 8:45am

We are aware that SATs is going to potentially fall in the holy month of Ramadan.

School's viewpoint is that we strongly recommend that the children do not fast during the week.

Resources to use at home



Key Stage Two
Maths

The Study Book

CGP

- ► Books are on sale
- ► Cost £5 for both books.
- Can order through Parent



Mock SATs weeks

- Will run in a few weeks time Monday 3rd February to Thursday 6th February
- Final mock week will take place Monday 23rd March to Thursday 26th March
- ► Will run the same as the actual SATs week
- Gives the children an idea of what to expect
- Eases any fears and worries they might have

Just to repeat:

- Use the school website resources if you need any support;
- Speak to your child's class teacher;
- Mrs Mazar (Y6 Phase Leader); or a member of SLT

There is plenty of support here for you!

